CTP25

Introduction

The CTP25, a cutting-edge touch console specifically designed for meeting control. With its user-centered interactive design and a 10.1-inch touchscreen, users can effortlessly join and manage meetings with ease. Say goodbye to the complexities of video conferencing as CTP25 simplifies the process, delivering an enhanced meeting experience. It seamlessly integrates essential meeting functions, including direct connection to the system, screen sharing, BYOD, and PD charging capabilities. Elevating communication efficiency to new heights.



Key features and benefits

- 10.1 inches, and ultra-high screen-to-body ratio
- Support Android 13 (continue to update)
- MDEP Supported (in September)
- USB-C wired content sharing/BYOD/power
- Ultrasonic technology
- Multiple deployment methods

Immersive HD Display, Stable Touch

Experience immersive visual excellence with the CTP25. Boasting a 10.1-inch size and a high screen-to-body ratio,

Experience Secure MDEP with Android 13

Experience the Latest and Most Secure User Experience with the CTP25. The CTP25 is powered by Android 13 and provides continuous updates, ensuring customers always enjoy the newest features and enhanced security. With compatibility with MDEP (Microsoft Device Ecosystem Platform), the CTP25 provides a more secure environment and streamlined deployment processes. Stay ahead of the curve with the latest updates while enjoying peace of mind knowing your device is protected.

Flexible Deployment, Powerful USB-C

Enhance your collaboration with the seamless integration of Yealink CTP25 and MeetingBar A40. Simply connect the CTP25 to the MeetingBar A40 using an ethernet cable, and enjoy a simplified Teams Room login process. With the option to log in to your Teams account once on either device, deployment becomes effortless, saving time and enhancing convenience. The USB-C cable of CTP25 supports 4K content sharing, wired BYOD (Bring Your Own Device), and provides up to 45w PD2.0 for laptop charging. By replacing the adapter, you can achieve a maximum power output of 60w, catering to higher charging needs. This all-in-one cable solution meets the diverse needs of users in conference rooms, ensuring a streamlined and efficient collaboration experience.

Specifications

Specifications	Description	
OS	· Android 13.0	
Display	 Screen: 10.1 inch Display Type: IPS Resolution: 1280 x 800 Contrast ratio: 1000:1 Brightness: 350 cd/m² (typical) Viewing angle (horizontal/vertical): 178°(H)/178°(V) Touchpoints: Multi-points capacitive touch support Anti-glare Anti-fingerprint 	
Audio	· Built-in Ultrasound Unit	
Wireless	 Wi-Fi 6 802.11a/b/g/n/ac/ax Bluetooth 5.0 	
Network	 VLAN, 802.1P/Q, and Diffserv 802.1X, and LLDP-MED HTTPS 	
Device Management	 Yealink Web Portal Yealink Device Management Platform Teams Admin Center Zoom Device Management 	

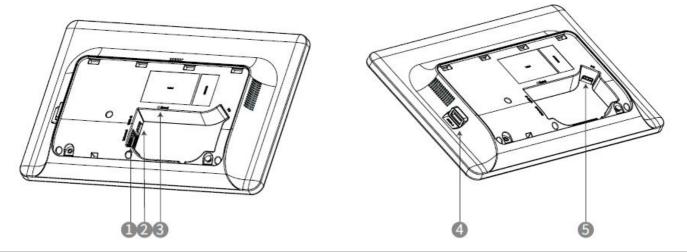
Physical Interface	 1 x USB-A port 2 x USB-C port 1 x RJ45 port (PoE 802.3af compaint) 1 x Reset hole Motion Sensor 			
Installation	 Place on the Table Mount on the Table Mount on the Wall 			
Package	 CTP25 7.5m Ethernet Cable 1.2m USB-C Cable PD Power Adapter (65W) Screwdriver High Stand Cable Management Cover M3 Screws * 10 Cable Ties * 5 Quick Start Guide 			
Mounting Bracket	 Standard: High Stand Optional: Rotatable desktop mount with rotation angle: 90° left and right. Wall mount 			
Environment	 Operating Temperature: -10 to +45°C Storage Temperature: -30 to +70°C 			
Power	 Power Consumption: Standby: 5 W Average: 7.3 W Peak: 15.2 W Power Adapter: 65W PD PoE: IEEE 802.3af and above 			
Dimensions &Weight	 Box: Dimension: 286 × 198 × 140 mm N.W/CTN: 1.578 kg G.W/CTN: 1.846 kg Canton: Dimension: 725 × 410 × 300 mm N.W/CTN: 18.478 kg G.W/CTN: 19.798 kg Quantity: 10 pieces CTP25: Dimension: 242.95 × 27.50 × 161.95 mm Weight: 0.683 kg 			

Device Compatibility

The maximum number of CTP25 supported by the conferencing room endpoint is as follows:

Device Name	Max. number of CTP25 supported	
MeetingBar A10、MeetingBar A20、MeetingBar A30	×	
MeetingBar A40	1	
MeetingBoard 65、MeetingBoard 86、MeetingBoard 75 Pro	×	
DeskVision A24	×	
MeetingEye 500、MeetingEye 500 Pro, MeetingEye 900	1	

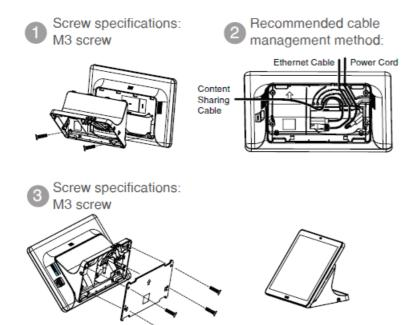
Hardware Introduction



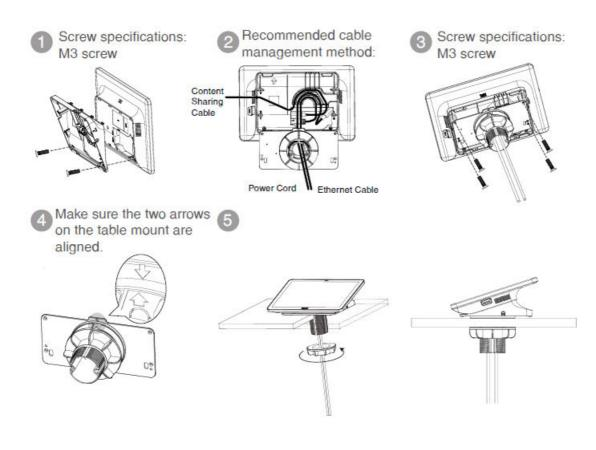
Number	Hardware Interface	Description	
1	Internet	Connect to an endpoint, network, or PoE switch that meets the specifications of 802.3af and above.	
2	USB-C	Connect to a PC for content sharing. When connected to a PD power adapter, CTP25 can power the PC.	
3	Reset	Reset the CTP25 to factory defaults.	
4	USB-A	Reserved interface.	
5	PD	Connect to a PD power adapter.	

Installation

Place on the Table



Mount on the Table

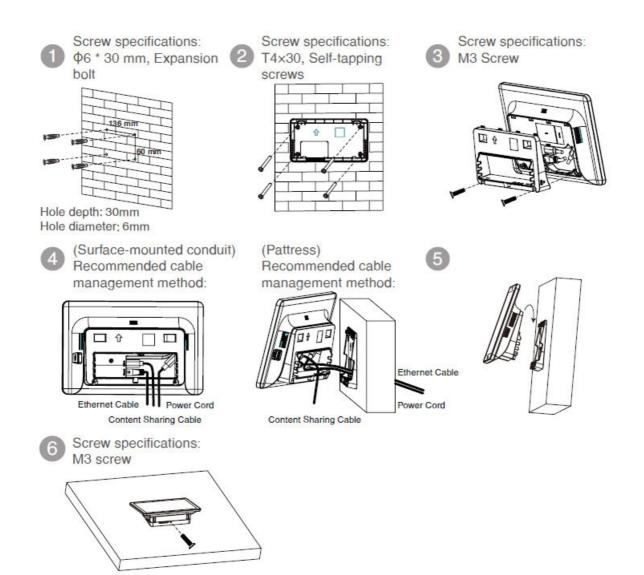


Mount on the Wall

CTP25

(i) NOTE

- We recommend that the height of the wall-mounted is 1m~1.5m from the ground.
- If the conference room environment allows, you can also wire through the wall.

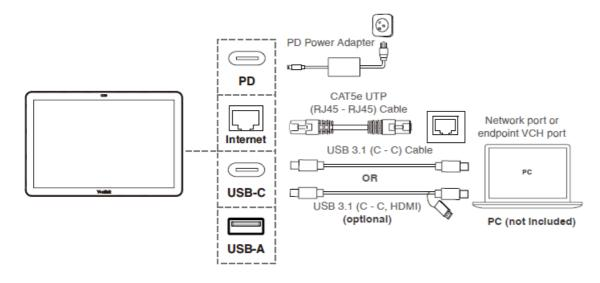


Connection

(i) NOTE

- PC: Equipped with an HDMI or USB-C (support DP protocol) Port.
- The feature differences using USB-C or USB-C to HDMI cable are as below:

	Content Sharing	BYOD	PD Charging
USB-C			
USB-C to HDMI		×	×



The usage of CTP25 with different conferencing endpoints is different. Please refer to the corresponding document to know more about the connection, pairing and update of CTP25 with the different conferencing endpoints.

How to Use

The usage of CTP25 with different conferencing endpoints is different. Please refer to the corresponding document to know more about the connection, pairing and update of CTP25 with the different conferencing endpoints. **Teams Version**:

• Connect the CTP25 to MeetingBar: CTP25 Touch Panel

Zoom Version:

- Connect the CTP25 to MeetingBar: CTP25 Touch Panel
- Connect the CTP25 to MeetingEye: CTP25 Touch Panel